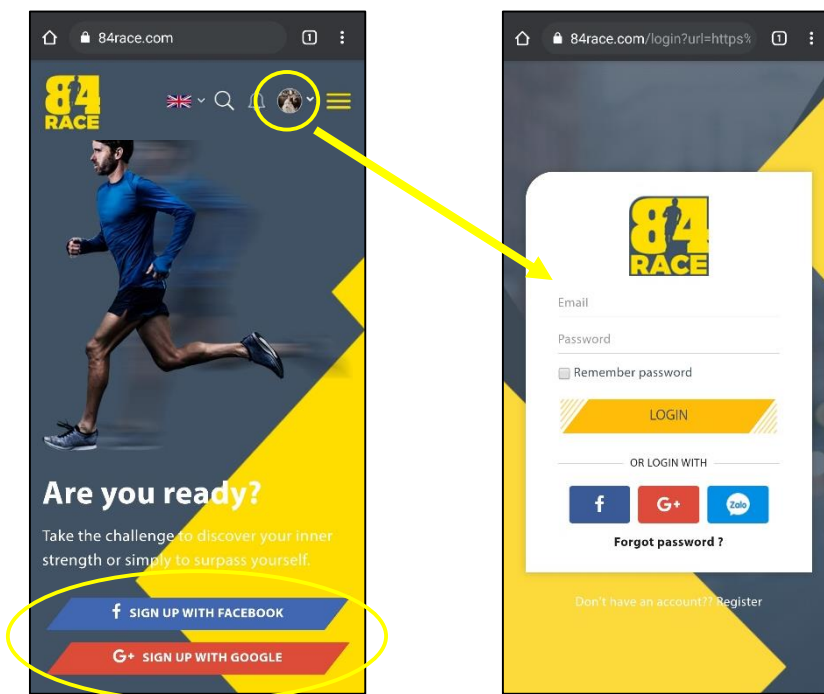



APP INSTALLATION & LOGIN INSTRUCTIONS FOR EDURUN 2021

**Step 1: Visit the official website of 84RACE and sign up/
sign in**

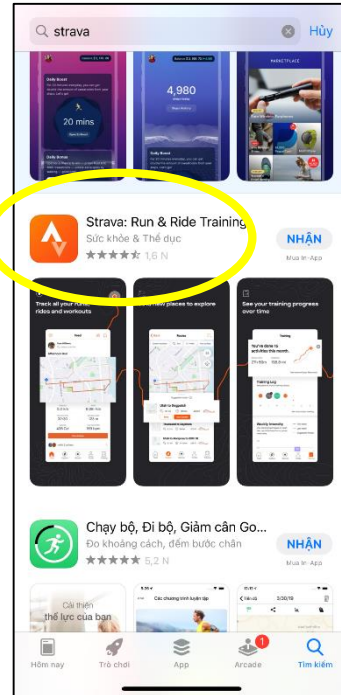


- Go to this link: <https://84race.com/>
- To sign in, click on the symbol  , then enter your email address and password.
- To create an 84RACE account, click “*Sign up with Facebook*” or “*Sign up with Google*” and follow instructions.

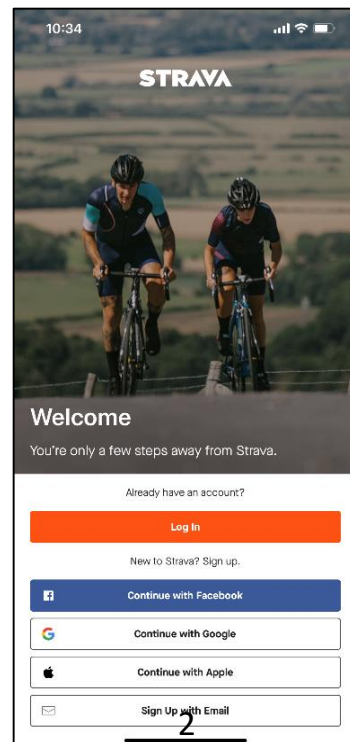
Step 2: Install Strava on your mobile device and sign up / sign in to your Strava account

(Note: Please use the same account on 84RACE and Strava to ensure all activities are recorded)

- Go to App Store (for iPhone)/ Play Store (for other smartphones).
- Enter “Strava” in the Search box and select “*Strava: Run & Ride Training*” (for iPhone)/ “*Strava: Track Running, Cycling & Swimming*” (for other smartphones) to install.



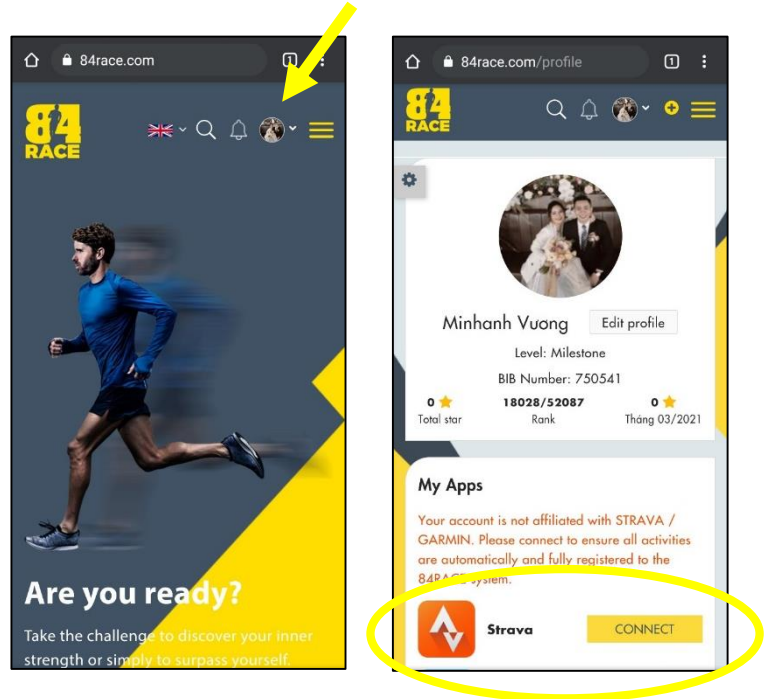
- To sign in, click “*Log in*”, then enter your email address and password.
- To create a Strava account, choose one of the following options: “*Continue with Facebook*”, “*Continue with Google*”, “*Continue with Apple*”, or “*Sign up with Email*” and follow instructions.



Step 3: Connect 84RACE to Strava

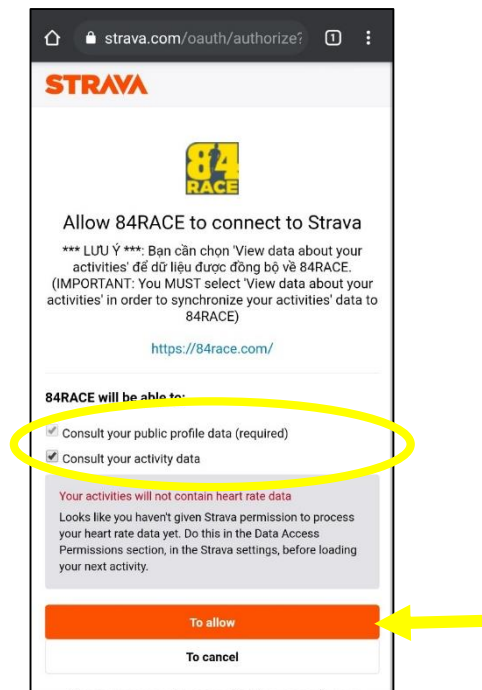
(Note: This is a must as it allows you to run anytime and anywhere)

- Sign in to the 84RACE website with your account.
- After login, click on your profile picture thumbnail at the top right corner of the screen.
- In “My Apps”, click “Connect” for Strava.



- You will be automatically transferred to the Strava account login page. After login, Strava will ask if you authorize 84RACE to connect to Strava. Select “Authorize”.

Note: Please select “View data about your activities” in order to synchronize your activities’ data to 84RACE.



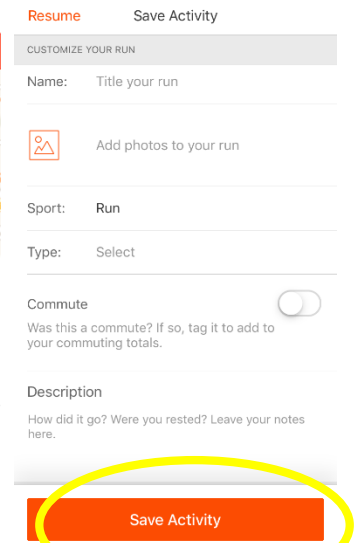
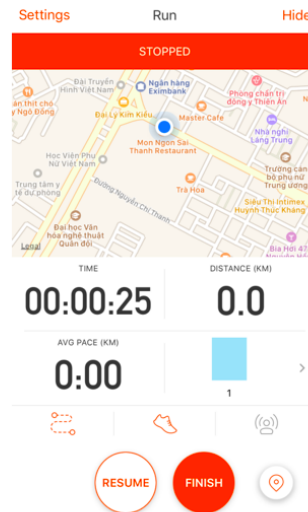
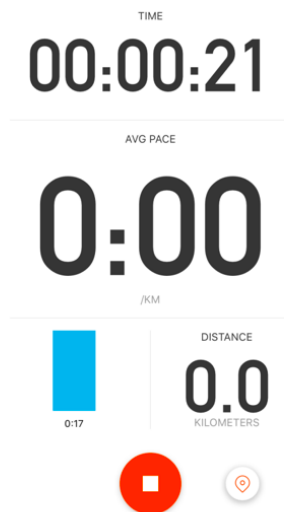
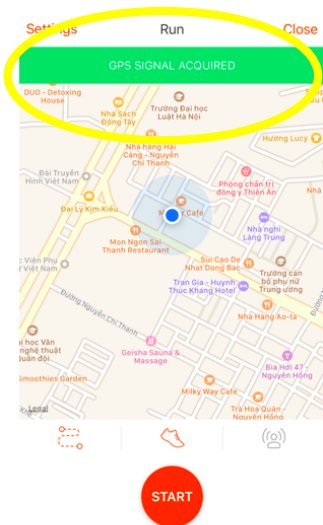
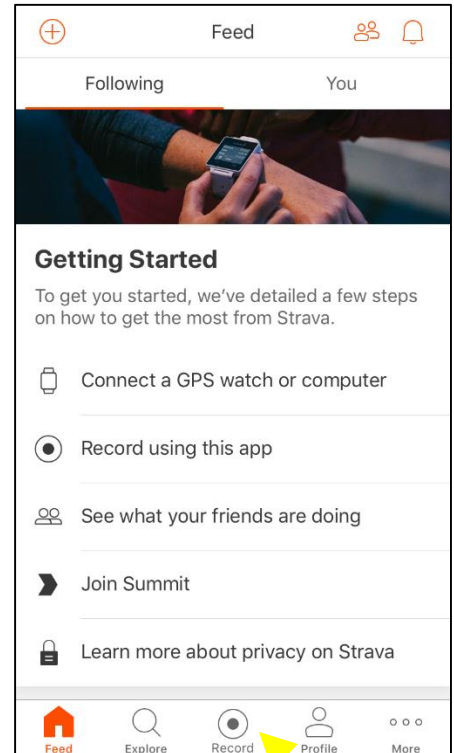
Step 4: Join EDURUN

- Sign in to the 84RACE website with your account.
- After login, enter “Edurun” in the Search box and select “VINSCHOOL EDURUN 2021”.
- On the VINSCHOOL EDURUN 2021 information page, click “JOIN” and fill out the information needed in “PERSONAL INFORMATION”, “CHOOSE CATEGORY”, and “PAY NOW”.
- Click “REGISTER” to complete the registration.

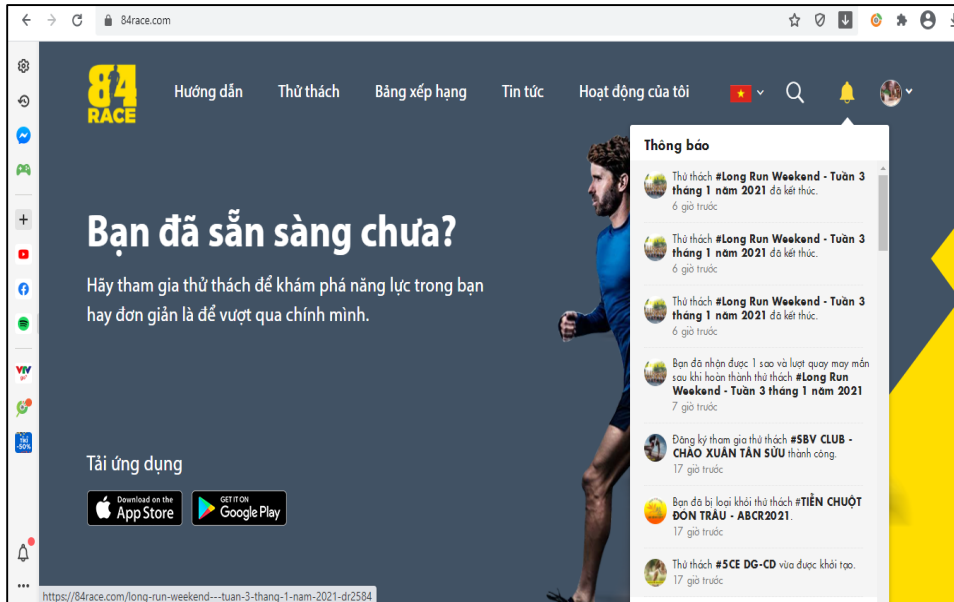
A screenshot of the registration form on the 84RACE website, specifically the 'PERSONAL INFORMATION' section. The form includes fields for 'Full name*', 'Telephone*', 'Gender*' (with a dropdown menu showing 'Unknown'), 'ID Number*', 'Birthday*' (with a date picker), 'Shirt size*' (with a dropdown menu showing 'S'), and 'City / Province*' (with a dropdown menu showing 'Chọn tỉnh/thành phố'). A note at the bottom states: '(You need to declare the exact address to receive the gift)'. The form is part of a three-step process, with the first step being 'PERSONAL INFORMATION', the second 'CHOOSE CATEGORY', and the third 'PAY NOW'.A screenshot of the registration form on the 84RACE website, specifically the 'CHOOSE CATEGORY' section. The form shows a 'Category*' dropdown menu with '0.5 KM' selected. Below this, there are two radio button options: '0.5 KM' (selected) and '5 KM'. The form is part of a three-step process, with the first step being 'PERSONAL INFORMATION', the second 'CHOOSE CATEGORY', and the third 'PAY NOW'.A screenshot of the registration form on the 84RACE website, specifically the 'PAY NOW' section. The form shows the event name 'VINSCHOOL EDURUN 2021', the distance 'Hạng mục: 0.5 KM', and the 'Registration fee' as '0 đ'. At the bottom, there are two buttons: '< BACK' and a yellow 'REGISTER >' button. The form is part of a three-step process, with the first step being 'PERSONAL INFORMATION', the second 'CHOOSE CATEGORY', and the third 'PAY NOW'.

Step 5: Get started and record your activities' data on Strava

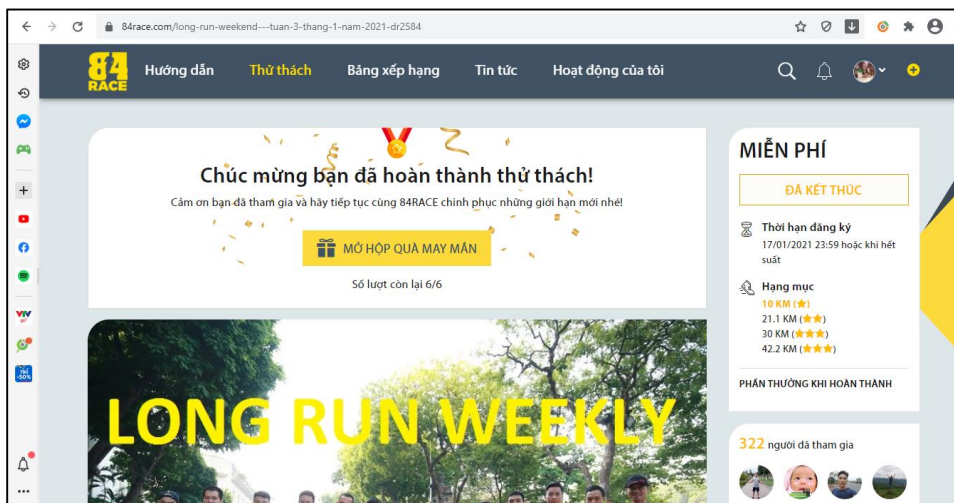
- Open Strava and tap “Record”.
- To join EDURUN 2021, select “Run” (this option will be remembered for future logins).
- Remember to turn on GPS on your mobile device before tapping on the Start button. You cannot start until the notification “GPS Signal Acquired” is displayed.
- As you complete the run, tap “Finish” to have your activity data recorded.
- Finally, tap “Save Activity”.



After completing the challenge, you will receive a notification like shown bellow.



Go through each notification to view your results, gifts (if any), personal rankings, team rankings, and tracklogs.



Contact information:

For any questions about EDURUN 2021,
please call: 024 3975 3333 (or extension number: 6656)

For technical support, please call: 0912 405 555